Standard Products Found Page 1 of 3





Solder Anchor Attachment Method

Part Number: 374824B60024

(Vis Number: 037813)

This part is in stock and available for immediate delivery:

Contact your local sales rep

BGA Surface	Interface	Heat Sink Finish	Part Class
All	T766	Black Anodize	Α

Features and Benefits

- New unique wire clip design allows for complete reworkability after assembly
- Configurations are available for a wide range of BGA package sizes in any thickness up to 3.0mm
- · Minimal PC Board real estate is required for mounting
- Solder Anchors provide the most rugged mounting in the industry
- Each Heat Sink utilizes a phase change pad as the interface for optimal performance



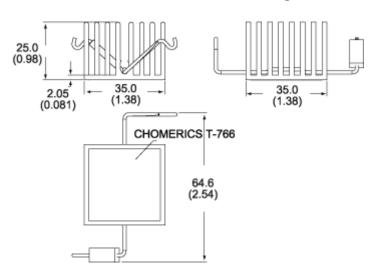
Solder anchors are sold separately Part Number Do57

2 Solder anchors must be soldered to the PCB Prior to attaching the heat sink clip.



Width	Length	Height	Fin Thickness Across Width	Fin Thickness Across Length	Base Thickness	# of fins across width	# of fins across length
35mm	35mm	25mm	1.9mm	2.04mm	2.05mm	8	8

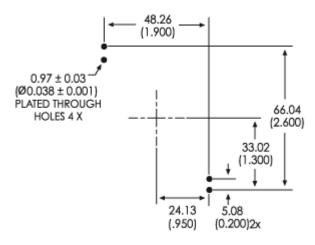
Mechanical Outline Drawing



Standard Products Found Page 2 of 3

Unless otherwise shown, tolerances are $\pm 0.38(\pm .015)$

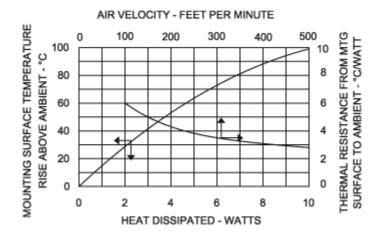
Recommended PCB Hole Pattern



Standard Products Found Page 3 of 3

Thermal Performance

*θn **θf 12 4.27



*Natural convection thermal resistance is based on a 75 °C heat sink temperature rise.

**Forced convection thermal resistance based on an entering 1.0 m/s (200 lfm) airflow. Due to various heat dissipation paths within a BGA device, please test the heat sink in your application.

This data sheet represents only one of a broad range of products we make to cool electronics. Our representatives can help you configure a complete cooling solution for your individual applications.

Visit us at www.aavidthermalloy.com • info@aavid.com • ©2002 Aavid Thermalloy, LLC